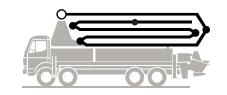


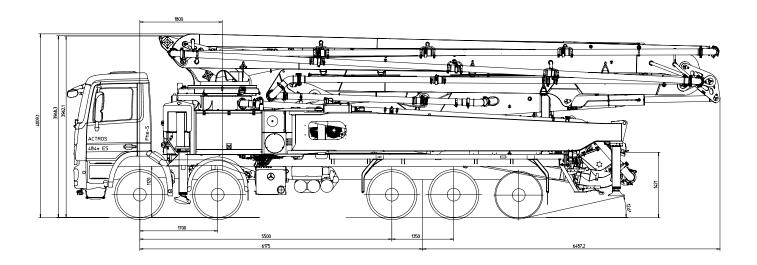
Truck-mounted concrete pump

BSF 53-6.16 H

.16 H LS

Output up to 160 m³/h Delivery pressure up to 130 bar*





Note: Standard version. Dimensions and weights depend on truck, pump model and equipment. Dimensions in mm, MB-Arocs 4851, Euro 6.

For illustration only.

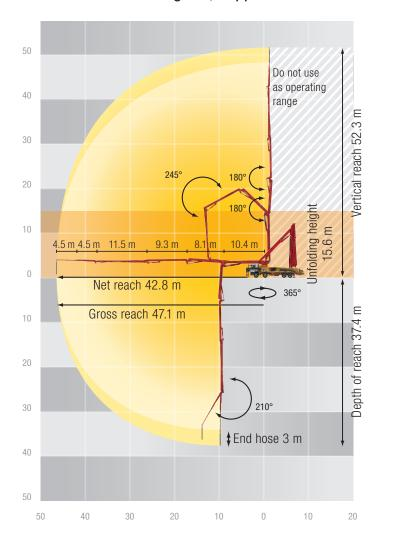
Technical data

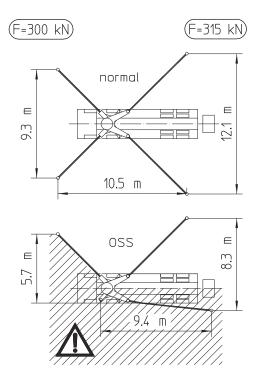
Boom M 53-6						
Sections			6			
Reach height		m	52.3			
Horizontal reach	gross	m	47.1			
	net	m	42.8			
Reach depth max.		m	37.4			
Unfolding height		m	15.4			
End hose length		m	4			
Folding system			RZ			
Delivery line			DN 125			

Pump		BSF	.16 H	.16 H LS
Rod side	Output	m³/h	160	-
	Delivery pressure	bar	85	-
	Strokes	1/min.	31	-
Piston side	Output	m³/h	108	160
	Delivery pressure	bar	130*	85
	Strokes	1/min.	21	26
	Delivery cylinder	Ø mm	230	250
	Stroke	mm	2100	2100

^{*)} Delivery line boom max. 85 bar. All data maximum theoretical.

Reach information diagram, Support





Dimensions can differ depending on configuration.



Range in which you must not work with the end hose.

Serial delivery scope

C-pipe connection for filling water tank

Cardan shaft maintenance free

Diesel tank in support leg

Ergonic Graphic Display (EGD) with machine fault management

Ergonic Pump System (EPS) incl. Ergonic Output Control (EOC)

Ergonic Teleservice (ETS) without SIM Card

OSS one side support(assistance device), NOT for EWR-Area

S-transfer tube switchover fast/slow

Tool set incl. standard equipment

Agitator and water pump radio remote/ on site controlled

Agitator safety switch off, RFID with startup protection

Boom pedestal TRDI

Box for sponge balls

Central lubrication hopper, electrically

Chassis horn via remote control on hopper

Connection Diesel tanks (only MB/MAN-Chassis)

Connections for hydraulic emergency supply

Delivery cylinder chrome-plated

Delivery line (2-layer) PM2520

Delivery piston "compact"

Diagnose interface

End hose 4.0 m DN 125 5.5"

Flushing water pump 160 l/min 25 bar

Hand working search light lighting hopper LED

Hinged elbow with cleaning port

Hydraulic hose for replacement in hose pack

Lattice box rear side

Lighting modul control box, LED

Operating manuals $2 \times (1 \times \text{paper}, 1 \times \text{CD-ROM})$ spare part list

Painting Standard

Platform non-skid

Pump on/off dependent on speed

Radio remote control propotional with display

Remote control with 40m cable, without display

Rubber collar on concrete hopper

Single piston

Spectacle wear plate DURO 22

Spray hose 10 m incl. bracket

Steps, first step foldable

Support plates (4 \times) in magazine (2 \times) open

Swivel support plates

Towing eye

Wash-out port lid with slide pin

Water supply at hopper (1/2")

Water tank 800 I

See quotation for exact serial delivery scope. Comprehensive range of options available on request.

Putzmeister Concrete Pumps GmbH | P.O. Box 2152 | 72629 Aichtal | Tel. +49 7127 599-0 | Fax +49 7127 599-520 | pmw@pmw.de Right to make amendments reserved | © by Putzmeister | All rights reserved | Printed in Germany | 1707